



STAR BCI STABLE FUND (A)

MINIMUM DISCLOSURE DOCUMENT | 31 JULY 2023

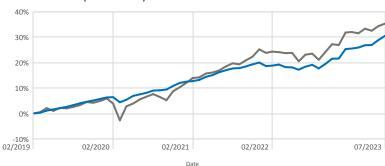
INVESTMENT OBJECTIVE

The Star BCI Stable Fund's investment objective is to provide investors with stable capital appreciation, net of investment fees over rolling three-year periods with no negative 12-month periods and to have the lowest category volatility versus the benchmark. The investment returns generated are mostly of an income nature with some returns coming from capital gains over an ideal investment period of 2-3 years.

INVESTMENT POLICY

The portfolio will invest in all asset classes including but not limited to equity, bond, money and property markets. The portfolio complies with prudential investment guidelines to the extent allowed for by the Act. To provide a limited level of capital protection, the portfolio's equity exposure may not exceed 40% of the portfolio's net asset value and the maximum property exposure is 10% of the portfolio's net asset value. In order to achieve its objective, the investments normally to be included in the portfolio may comprise a combination of assets in liquid form, money market instruments, interest bearing instruments and securities, bonds, debentures, corporate debt, equity securities, notes, property securities, preference shares, convertible equities and non-equity securities. The portfolio may invest in participatory interests or any other form of participation in portfolios of collective investment schemes or other similar collective investment schemes. The portfolio may from time to time invest in listed and unlisted financial instruments.

PERFORMANCE (Net of Fees)



Star BCI Stable Fund (A)

____ Fund Benchmark

Cumulative (%)	1 Year	3 Years	5 Years	10 Years	Since Inception
Fund	10.21	20.71	-	-	30.51
Fund Benchmark	9.92	26.92	-	-	35.33

Annualised (%)

Fund	10.21	6.48	-	-	6.24
Fund Benchmark	9.92	8.27	-	-	7.12

Inception date: 07 Mar 2019

Risk Statistics Fund / Fund Benchmark

rana / rana benemina							
Standard Deviation	1 Year	3 Years	Maximum Drawdown	1 Year	3 Years		
Fund	3.78%	2.84%	Fund	-1.19%	-2.37%		
Fund Benchmark	5.62%	4.91%	Fund Benchmark	-2.00%	-3.81%		
Highest and Lowest: Calendar year performance since inception							
Fund	High	7.18%	Fund Benchmark	High	13.53%		
	Low	1.34%		Low	1.36%		

MONTHLY RETURNS (%)

			-	-									
	JAN	FEB	MAR	APR	MAY	JUN	JUL	AUG	SEP	ОСТ	NOV	DEC	YTD
2023	3.1	0.1	0.3	0.7	0.0	1.5	1.3	-	-	-	-	-	7.31
2022	-1.1	0.1	0.3	-0.9	0.0	-0.8	1.1	0.6	-1.2	1.5	1.7	0.1	1.34
2021	0.4	0.3	0.4	1.1	0.6	0.9	0.7	0.6	0.1	0.6	0.7	0.6	7.18
2020	0.6	0.1	-1.9	0.9	1.5	0.6	0.6	0.8	0.2	0.3	1.3	1.1	5.93
2019	-	-	-	0.8	0.5	0.5	0.5	0.6	0.7	0.6	0.4	0.6	5 35

Effective 29/11/2022: Suppl Deed 1273 – Manco change from Prime. Name change from Star Prime Stable Fund. Amalgamation of Star Prime Stable Fund with Star BCI Stable Fund. Annualised return is the weighted average compound growth rate over the period measured.

FUND INFORMATION

Portfolio Manager: Star Investment Partners Launch date: 07 Mar 2019

Portfolio Value: R 797 618 380

NAV Price (Fund Inception): 100 cents

NAV Price as at month end: 103.86 cents

JSE Code: SPSCLC

ISIN Number: ZAE000270542

ASISA Category: SA Multi Asset Low Equity
Fund Benchmark: ASISA SA Multi Asset Low Equity

average

Minimum Investment Amount: None #Monthly Fixed Admin Fee: Refer page 2 notes

Valuation: Daily
Valuation time: 15:00
Transaction time: 14:00
Regulation 28: Yes

FEE STRUCTURE

Annual Service Fee: 1.67% (Incl. VAT)

Performance Fee: None

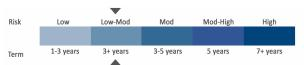
* Total Expense Ratio (TER): Mar 23 : 1.67% (PY: 1.78%)
Performance fees incl in TER: Mar 23 : 0.00% (PY: 0.00%)
Portfolio Transaction Cost: Mar 23 : 0.00% (PY: 0.00%)
Total Investment Charge: Mar 23 : 1.67% (PY: 1.78%)
All percentages include VAT

Income Distribution (cpu)

Aug-22	Sep-22	Oct-22	Nov-22	Dec-22	Jan-23
-	-	-	-	0.24	-
Feb-23	Mar-23	Apr-23	May-23	Jun-23	Jul-23
_	1.78	_	_	1.75	_

Date of Income Declaration: Date of Income Payment: 31 Mar/30 Jun/30 Sep/31 Dec 2nd working day of Apr/Jul/Oct/Jan

RISK PROFILE



Low - Moderate Risk

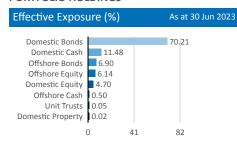
- Where the asset allocation contained in this MDD reflects offshore and equity exposure, the portfolio is exposed to currency and equity risks.
- · The portfolio is exposed to default and interest rate risks.
- Therefore, it is suitable for medium term investment horizons.
- The expected potential long-term investment returns are lower but less volatile over the medium to long term than higher risk portfolios.

STAR BCI STABLE FUND (A)

MINIMUM DISCLOSURE DOCUMENT | 31 JULY 2023



PORTFOLIO HOLDINGS



Top Holdings (%) As at 30 Jun 2023 PortfolioMetrix BCI Dynamic Income B Pim Star Glbl Growth 5.7 REPUBLIC OF SOUTH AFRICA 31/01/40 9% 3.8 Nedgroup Inv Corporate Money Market C 3.7 REPUBLIC OF SOUTH AFRICA 31/03/32 8.25% 3.3 21sep23 Alsi 2.4 Bnp Strctd Note Tech Stck 1.8 REPUBLIC OF SOUTH AFRICA 28/02/35 8.875% 1.7 Saffron BCI Flexible Fund B 1.5 ABSA GROUP LTD 31/12/99 8.233% 1.3

Derivative exposure included above (look-through on underlying funds included) 8.75%

INFORMATION AND DISCLOSURES

Risks

Certain investments - including those involving futures, options, equity swaps, and other derivatives may give rise to substantial risk and might not be suitable for all investors. Where foreign securities are included in the portfolio there may be additional risks such as potential constraints on liquidity and repatriation of funds, macroeconomic risk, political risk, foreign exchange risk, tax risk, settlement risk as well as potential limitations on the availability of market information.

* Total Expense Ratio (TER)

Please note: A higher TER ratio does not necessarily imply a poor return, nor does a low TER imply a good return. The current TER cannot be regarded as an indication of future TER's. Transaction Costs are a necessary cost in administering the Fund and impacts Fund returns. It should not be considered in isolation as returns may be impacted by many other factors over time including market returns, the type of Fund, the investment decisions of the investment manager and the TER. The prior year ("PY") TER and Transaction cost calculations are based upon the portfolio's direct costs for the financial year ended 30 June 2022, whilst the underlying portfolios' ratio and cost calculations are based upon their most recent published figures, being 31 March 2023.

Effective Annual Cost:

Boutique Collective Investments adopted the ASISA Standard on Effective Annual Cost ("EAC"). The EAC measure allows you to compare charges on your investments as well as their impact on your investment returns prior to investing. For further information regarding the ASISA Standard on Effective Annual Cost and access to the EAC calculator please visit our website at www.bcis.co.za. BCI calculates the EAC as per the ASISA standard for a period of 3 years up till the most recent TER reporting period.

#Monthly Fixed Admin Fee: R15 excl. VAT which will apply to all direct investor accounts with balances of less than R100 000 at month end, unless an investor transacts online, in which case no such fee will be levied.

Total Investment Charges

* Total Expense Ratio (TER)	Transactional Cost (TC)	Total Investment Charge (TER & TC)
1.67%	0.00%	1.67%
Of the value of the Fund was incurred as expenses relating to the administration of the Fund.	Of the value of the Fund was incurred as costs relating to the buying and selling of the assets underlying the Fund.	Of the value of the Fund was incurred as costs relating to the investment of the Fund.

FAIS Conflict of Interest Disclosure

Please note that your financial advisor may be a related party to the co-naming partner and/or BCI. It is your financial advisor's responsibility to disclose all fees he/she receives from any related party. The portfolio's TER includes all fees paid by portfolio to BCI, the trustees, the auditors, banks, the co-naming partner, underlying portfolios, and any other investment consultants/managers as well as distribution fees and LISP rebates, if applicable. The portfolio's performance numbers are calculated net of the TER expenses. The investment manager earns a portion of the service charge and performance fees where applicable. In some instances portfolios invest in other portfolios which form part of the BCI Scheme. These investments will be detailed in this document, as applicable.

Investment Manager

Star Investment Partners (Pty) Ltd is an authorised Financial Service Provider FSP 19906. Appointed Sub-managers: Saffron Wealth (Pty) Ltd (FSP) 34638 | Taquanta Asset Managers (Pty) Ltd (FSP) 618.

- + Additional information, including application forms, annual or quarterly reports can be obtained from BCI, free of charge or can be accessed on our website www.bcis.co.za.
- -- Valuation takes place daily and prices can be viewed on our website (www.bcis.co.za) or in the daily newspaper.
- -- Actual annual performance figures are available to existing investors on request.
- -- Upon request the Manager will provide the investor with portfolio quarterly investment holdings reports.

Management Company Information

Boutique Collective Investments (RF) (Pty) Limited Catnia Building, Bella Rosa Village, Bella Rosa Street,

Bellville, 7530

Tel: +27 (0)21 007 1500/1/2

+ Email: clientservices@bcis.co.za + www.bcis.co.za

Custodian / Trustee Information

The Standard Bank of South Africa Limited Tel: 021 441 4100



DISCLAIMER

Boutique Collective Investments (RF) (Pty) Ltd ("BCI") is a registered Manager of the Boutique Collective Investments Scheme, approved in terms of the Collective Investments Schemes Control Act, No 45 of 2002 and is a full member of ASISA. Collective Investment Schemes in securities are generally medium to long term investments. The value of participatory interests may go up or down and past performance is not necessarily an indication of future performance. BCI does not guarantee the capital or the return of a portfolio. Collective Investments are traded at ruling prices and can engage in borrowing and scrip lending. A schedule of fees, charges and maximum commissions is available on request. BCI reserves the right to close the portfolio to new investors and reopen certain portfolios from time to time in order to manage them more efficiently. Additional information, including application forms, annual or quarterly reports can be obtained from BCI, free of charge. Performance figures quoted for the portfolio are from Morningstar, as at the date of this minimum disclosure document for a lump sum investment, using NAV-NAV with income reinvested and do not take any upfront manager's charge into account. Income distributions are declared on the ex-dividend date. Actual investment performance will differ based on the initial fees charge applicable, the actual investment date, the date of reinvestment and dividend withholding tax.BCI retains full legal responsibility for the third party named portfolio. Although reasonable steps have been taken to ensure the validity and accuracy of the information in this document, BCI does not accept any responsibility for any claim, damages, loss or expense, however it arises, out of or in connection with the information in this document, whether by a client, investor or intermediary. This document should not be seen as an offer to purchase any specific product and is not to be construed as advice or guidance in any form whatsoever. Investors are encouraged to obtain independent p